

BIRCH COVE **1005** sq ft

The floor plan illustrated here includes these finishes:

CABINETRY:



White

COUNTERS:



Laminate

Quartz

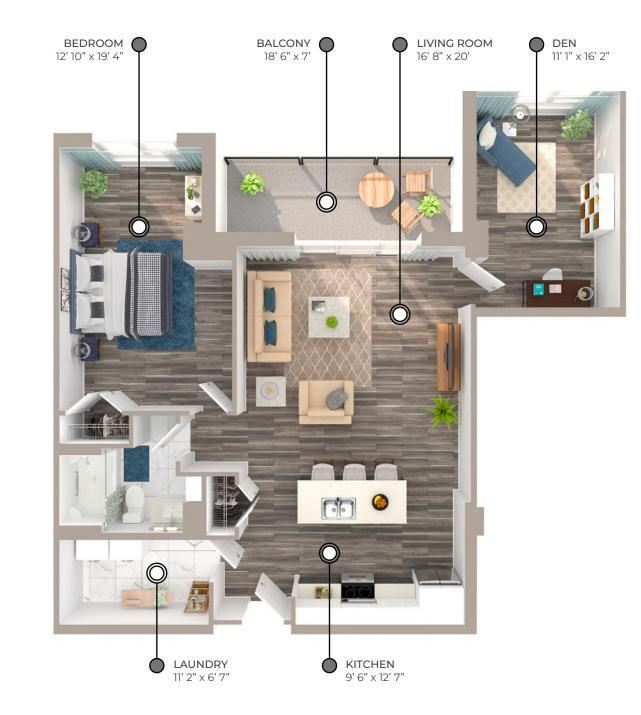
FLOORING:





Luxury vinyl plank

Ceramic tile

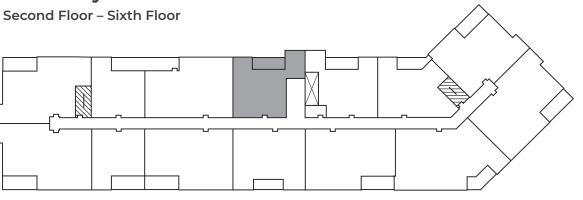


Please note, all floor plans and photos are provided for illustrative purposes only. ALL MEASUREMENTS ARE APPROXIMATE. Actual layouts may be different than shown and could vary in size and scale.



BIRCH COVE 1005 sq ft

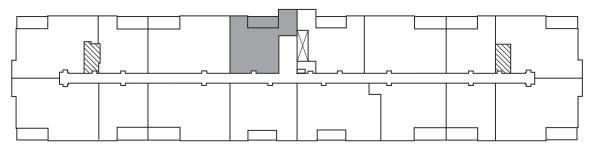
118 Tilbury Avenue



Elevator Stairwell

120 Tilbury Avenue

Second Floor – Sixth Floor



Elevator Stairwell



SANDY LAKE **1052** sq ft

The floor plan illustrated here includes these finishes:

CABINETRY:



White

High-gloss Charcoal

COUNTERS:



Laminate



FLOORING:





Luxury vinyl plank

Ceramic tile

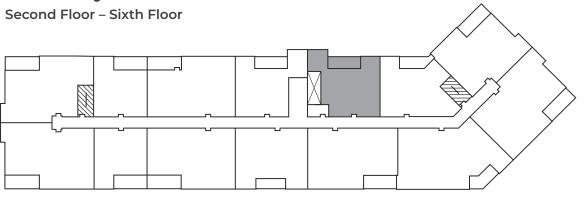


Please note, all floor plans and photos are provided for illustrative purposes only. ALL MEASUREMENTS ARE APPROXIMATE. Actual layouts may be different than shown and could vary in size and scale.



SANDY LAKE **1052** sq ft

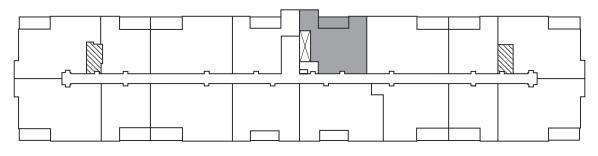
118 Tilbury Avenue



Elevator Stairwell

120 Tilbury Avenue

Second Floor – Sixth Floor



Elevator Stairwell