

KAHSHE

985 sq ft

The floor plan illustrated here uses finishes from our exclusive **Palette One** collection, and include:



CABINETRY:WHITE SHAKER



COUNTERS: QUARTZ



FLOORING: LUXURY VINYL PLANK

Palette One finishes are on levels 1 & 3.




Please note, all floor plans and photos are provided for illustrative purposes only. ALL MEASUREMENTS ARE APPROXIMATE. Actual layouts may be different than shown and could vary in size and scale.



KAHSHE

985 sq ft

This suite is also available with finishes from our **Palette Two** collection, and include:



CABINETRY:GREY SHAKER



COUNTERS: QUARTZ

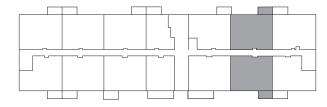


FLOORING: LUXURY VINYL PLANK

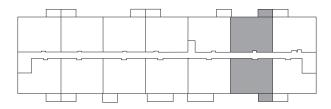
Palette Two finishes are on levels 2 & 4.

110 Preston Way

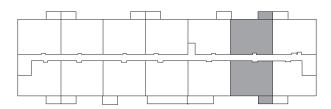
First Floor



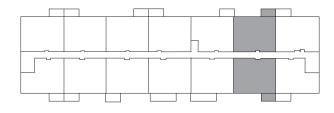
Second Floor



Third Floor

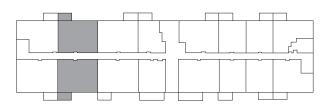


Fourth Floor

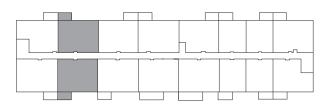


120 Preston Way

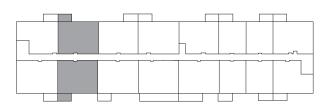
First Floor



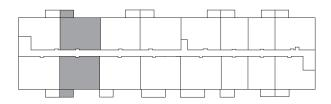
Second Floor



Third Floor



Fourth Floor





JOSEPH **1005** sq ft

The floor plan illustrated here uses finishes from our exclusive **Palette One** collection, and include:



CABINETRY:WHITE SHAKER



COUNTERS: QUARTZ



FLOORING: LUXURY VINYL PLANK

Palette One finishes are on levels 1 & 3.




Please note, all floor plans and photos are provided for illustrative purposes only. ALL MEASUREMENTS ARE APPROXIMATE. Actual layouts may be different than shown and could vary in size and scale.



JOSEPH

1005 sq ft

This suite is also available with finishes from our **Palette Two** collection, and include:



CABINETRY: GREY SHAKER



COUNTERS: QUARTZ

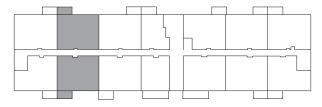


FLOORING: LUXURY VINYL PLANK

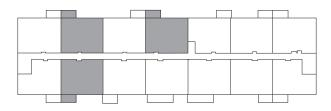
Palette Two finishes are on levels 2 & 4.

110 Preston Way

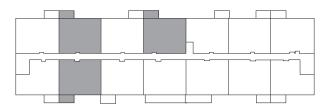
First Floor



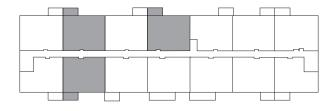
Second Floor



Third Floor

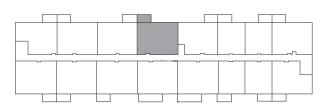


Fourth Floor

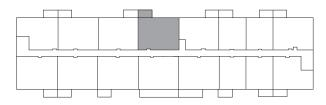


120 Preston Way

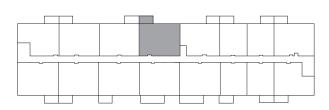
Second Floor



Third Floor



Fourth Floor





ROSSEAU **1015** sq ft

The floor plan illustrated here uses finishes from our exclusive **Palette One** collection, and include:



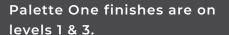
CABINETRY:WHITE SHAKER



COUNTERS: QUARTZ



FLOORING: LUXURY VINYL PLANK






Please note, all floor plans and photos are provided for illustrative purposes only. ALL MEASUREMENTS ARE APPROXIMATE. Actual layouts may be different than shown and could vary in size and scale.



ROSSEAU

1015 sq ft

This suite is also available with finishes from our **Palette Two** collection, and include:



CABINETRY: GREY SHAKER



COUNTERS: QUARTZ

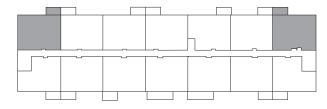


FLOORING: LUXURY VINYL PLANK

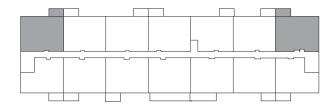
Palette Two finishes are on levels 2 & 4.

110 Preston Way

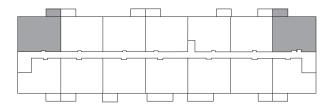
Second Floor



Third Floor

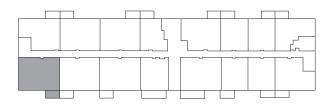


Fourth Floor

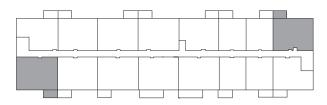


120 Preston Way

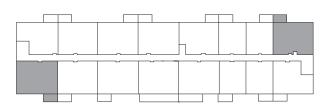
First Floor



Second Floor



Third Floor



Fourth Floor

